UNITED STATES SECURITIES AND EXCHANGE COMMISSION

Washington, D.C. 20549

FORM 8-K

CURRENT REPORT Pursuant to Section 13 or 15(d) of the Securities Exchange Act of 1934

Date of Report (Date of earliest event reported): July 1, 2021

KRYSTAL BIOTECH, INC.

(Exact name of registrant as specified in its charter)

Delaware (State or other jurisdiction of incorporation)

001-38210 (Commission File Number) 82-1080209 (IRS Employer entification Number

2100 Wharton Street, Suite 701 Pittsburgh, Pennsylvania 15203 (Address of principal executive offices, including Zip Code)

Registrant's telephone number, including area code: (412) 586-5830

Check the appropriate box below if the Form 8-K filing is intended to simultaneously satisfy the filing obligation of the registrant under any of the following provisions:

□ Written communications pursuant to Rule 425 under the Securities Act (17 CFR 230.425)

□ Soliciting material pursuant to Rule 14a-12 under the Exchange Act (17 CFR 240.14a-12)

Pre-commencement communications pursuant to Rule 14d-2(b) under the Exchange Act (17 CFR 240.14d-2(b))

D Pre-commencement communications pursuant to Rule 13e-4(c) under the Exchange Act (17 CFR 240.13e-4(c))

Securities registered pursuant to Section 12(b) of the Act:

	Trading	Name of each exchange
Title of each class	Symbol(s)	on which registered
Common Stock	KRYS	Nasdaq Capital Market

Indicate by check mark whether the registrant is an emerging growth company as defined in Rule 405 of the Securities Act of 1933 (§230.405 of this chapter) or Rule 12b-2 of the Securities Exchange Act of 1934 (§240.12b-2 of this chapter).

Emerging growth company \boxtimes

If an emerging growth company, indicate by check mark if the registrant has elected not to use the extended transition period for complying with any new or revised financial accounting standards provided pursuant to Section 13(a) of the Exchange Act. 🗵

Item 7.01 Regulation FD Disclosure.

On July 1, 2020, Krystal Biotech, Inc. (the "Company") issued a press release announcing updated positive results from its Phase 1/2 clinical trial evaluating topical administration of KB105 in patients with autosomal recessive congenital ichthyosis (ARCI) associated with mutations in the *TGM1* gene. A copy of the press release and a copy of the Company's corporate presentation reflecting such updates regarding KB105 are furnished as Exhibit 99.1 and Exhibit 99.2, respectively, to this Current Report on Form 8-K.

This information in this Item 7.01 of this Current Report on Form 8-K shall not be deemed "filed" for purposes of Section 18 of the Securities Exchange Act of 1934, as amended, or otherwise subject to the liabilities of that Section, or incorporated by reference in any filing.

Item 9.01. Financial Statements and Exhibits.

(d) Exhibits

Exhibit Number	Description of Document
99.1	Press Release dated July 1, 2021.
99.2	Corporate Presentation dated July 2021
104	Cover Page Interactive Data file (embedded within the Inline XBRL document)

SIGNATURES

Pursuant to the requirements of the Securities Exchange Act of 1934, as amended, the registrant has duly caused this report to be signed on its behalf by the undersigned hereunto duly authorized.

Date: July 1, 2021

KRYSTAL BIOTECH, INC.

By: /s/ Krish S. Krishnan Name: Krish S. Krishnan Title: Chairman and Chief Executive Officer



Krystal Biotech Provides Update on the Clinical Trial Evaluating Topical KB105 for the Treatment of TGM-1 Associated Ichthyosis

- New data include update from the fourth patient treated in the Phase 1/2 trial

- Repeat topical KB105 dosing continues to be well tolerated with no adverse events or evidence of immune response

PITTSBURGH, July 1, 2021 – <u>Krystal Biotech Inc.</u> ("Krystal") (NASDAQ: KRYS), the leader in redosable gene therapies for rare diseases, today announced updated results from the Phase 1/2 clinical trial evaluating topical administration of KB105 in patients with autosomal recessive congenital ichthyosis (ARCI) associated with mutations in the *TGM1* gene. These data show that repeat doses of KB105 continue to be well tolerated with no adverse events and with no evidence of immune response, systemically or at the sites of application. Phenotypic improvement, based on the IGA scale, was observed at each KB105 dosing site at varying time points throughout the 30-day dosing period, with the maximum effect observed in the treatment areas that received the highest KB105 dose.

These results build on previous data showing a dramatic increase in KB105-mediated TGM-1 expression and activity in 3 patients, which correlated with an improvement on the IGA scale after KB105 topical treatment, with or without pretreatment of the area through micro-needling. No drug-related adverse effects were reported.

"The totality of the data from our Phase 1/2 trial is encouraging, showing that topical application of KB105 to exfoliated skin results in detectable and correctly localized and functionally active TGM-1 enzyme," said Suma Krishnan, Chief Operating Officer of Krystal Biotech. "With this data in hand, we look forward to having continued discussions with patients and physicians to determine the optimal dosing regimen and endpoints to take forward into the next Phase 2 cohort, which we expect will include pediatric patients, in 2022."

Initial Phase 2 Data

An adult subject, aged 63, was enrolled and four 100 cm² treatment areas were identified. Each treatment area was assigned to receive repeat doses of $4.0x10^9$ PFU (n=2 treatment areas) or $1.0x10^{10}$ PFU (n=2 treatment areas). Each area was dosed on Day 1 and 3, after which dosing continued either every 3 days (n=2 treatment areas) or every 6 days (n=2 treatment areas) up to day 30. Treatment areas were clinically evaluated at pre- and post-KB105 application timepoints, using a 5-point IGA scale (0 = clear; 1 = almost clear; 2 = mild; 3 = moderate; 4 = very severe).

Repeated topical doses of KB105 were well tolerated, and no drug-related adverse effects were reported. No vector shedding or systemic viral exposure was detected at any time point. Improvement on the IGA scale was observed in each treatment area, with the maximum effect



observed in TA3 and TA4 that received the highest dose; at day 27, the investigator assigned an IGA score of 2, which was improved as compared to baseline score of 4 in each area. Variable 1-point improvements were observed at other time points and in the treatment areas that received the lowest dose. As in the Phase 1 portion of the trial, TGM1 turnover was observed to be variable but relatively rapid, and the observed IGA improvements were not sustained through day 60.

More detailed data is available in the Company's corporate presentation, which is available at https://ir.krystalbio.com/.

Phase 1 Review

The Phase 1 portion of the study enrolled 3 adult subjects, on whom four 20cm² treatment areas were identified. One site received placebo, and three sites each received topical doses of 2.0x10⁹ PFU at varying frequencies, up to 5 or 6 repeat doses throughout the 90-day study period. All 3 subjects showed a dramatic increase in KB105-mediated TGM-1 expression and activity, which correlated with an improvement in scaling with KB105 topical treatment, with or without pretreatment of the area through micro-needling. No drug-related adverse effects were reported. Pre-existing immunity to HSV-1 had no impact on KB105 efficacy, and repeat dosing with KB105 did not exacerbate immune response to HSV-1. KB105-mediated TGM-1 was correctly localized and functionally active based on an in situ activity assay. KB105 treated areas showed reduced reversion to ichthyotic scaling phenotype which correlated with molecular correction. These data were previously presented at the Society for Investigative Dermatology (SID) 2020 annual meeting. The presentation is available <u>here</u>.

In these subjects, TGM1 turnover was observed to be variable and rapid, and pharmacokinetic data suggested that the optimal dosing frequency may be more frequent. Further, phenotypic evaluation was limited by small treatment areas. Based on these Phase 1 results, the dose, dosing frequency, and size of the treatment areas were adjusted for Phase 2.

Next Steps

Krystal intends to discuss these data with patients and key opinion leaders to help inform next steps. In particular, the company will assess the optimal dosing frequency as well as additional clinical endpoints, including a novel scale designed for ichthyosis. The Company intends to complete these discussions by the end of the year, and continue dosing in the Phase 2 trial, in 2022.

About Krystal Biotech

Krystal Biotech, Inc. (NASDAQ:KRYS) is a pivotal-stage gene therapy company leveraging its novel, redosable gene therapy platform and in-house manufacturing capabilities to develop therapies to treat serious rare diseases. For more information please visit http://www.krystalbio.com.



Forward-Looking Statements

Any statements in this press release about future expectations, plans and prospects for Krystal Biotech, Inc., including but not limited to statements about the development of Krystal's product candidates, such as plans for the design, conduct and timelines of ongoing clinical trials of KB105 and the clinical utility of KB105 constitute forward-looking statements within the meaning of The Private Securities Litigation Reform Act of 1995. Actual results may differ materially from those indicated by such forward-looking statements as a result of various important factors, including: the uncertainties inherent in the initiation and conduct of clinical trials, availability and timing of data from clinical trials, whether results of early clinical trials will be indicative of the results of ongoing or future trials, uncertainties associated with regulatory review of clinical trials and applications for marketing approvals and such other important factors as are set forth under the caption "Risk Factors" in Krystal's annual and quarterly reports on file with the U.S. Securities and Exchange Commission. In addition, the forward-looking statements will cause its views to change. However, while Krystal was as of the date of this release. Krystal anticipates that subsequent events and developments will cause its views to change. However, while Krystal's views as of any date subsequent to be relied upon as representing Krystal's views as of any date subsequent to the date of this release.

CONTACTS:

Investors: Whitney Ijem wijem@krystalbio.com

Media: Mary Coyle TellMed Strategies mary.coyle@tmstrat.com



Source: Krystal Biotech, Inc.



The Leader in Redosable Gene Therapy for Rare Disease



Forward-looking statements

This presentation contains forward-looking statements that involve substantial risks and uncertainties. Any statements in this presentation about future expectations, plans and prospects for Krystal Biotech, Inc. (the "Company"), including but not limited to statements about the development of the Company's product candidates, such as the future development or commercialization of beremagene geperpavec ("B-VEC"), KB105, KB104, KB301, KB407, and KB408 and the Company's other product candidates; conduct and timelines of preclinical and clinical trials, the clinical utility of B-VEC, KB105, KB104, KB301, KB407 and KB408 and the Company's other product candidates; plans for and timing of the review of regulatory filings, efforts to bring B-VEC, KB105, KB104, KB301, KB407 and KB408 and the Company's other product candidates to market; the market opportunity for and the potential market acceptance of B-VEC, KB105, KB104, KB301, KB407 and KB408 and the Company's other product candidates, the development of B-VEC, KB105, KB104, KB301, KB407 and KB408 and the Company's other product candidates for additional indications; the development of additional formulations of B-VEC, KB105, KB104, KB301, KB407 and KB408 and the Company's other product candidates; plans to pursue research and development of other product candidates, the sufficiency of the Company's existing cash resources; and other statements containing the words "anticipate", "believe" "estimate", "expect", "intend", "may", "plan", "predict", "project", "target", "potential", "likely", "will", "would", "could", "should", "continue" and similar expressions, constitute forward-looking statements within the meaning of The Private Securities Litigation Reform Act of 1995. Actual results may differ materially from those indicated by such forward-looking statements as a result of various important factors, including: the content and timing of decisions made by the U.S. Food and Drug Administration, European Medicines Agency and other regulatory authorities; the uncertainties inherent in the initiation and conduct of clinical trials, availability and timing of data from clinical trials; whether results of early clinical trials or studies in different disease indications will be indicative of the results of ongoing or future trials; uncertainties associated with regulatory review of clinical trials and applications for marketing approvals; the availability or commercial potential of product candidates; the ability to retain and hire key personnel; the sufficiency of cash resources and need for additional financing; and such other important factors as are set forth in the Company's annual and quarterly reports and other filings on file with the U.S. Securities and Exchange Commission. In addition, the forward-looking statements included in this presentation represent the Company's views as of the date of this presentation. The Company anticipates that subsequent events and developments will cause its views to change. However, while the Company may elect to update these forward-looking statements at some point in the future, it specifically disclaims any obligation to do so. These forward-looking statements should not be relied upon as representing the Company's views as of any date subsequent to the date of this presentation.

This presentation also contains estimates and other statistical data made by independent parties and by us relating to market size and growth and other data about our industry. This data involves a number of assumptions and limitations, and you are cautioned not to give undue weight to such estimates. Neither we nor any other person makes any representation as to the accuracy or completeness of such data or undertakes any obligation to update such data after the date of this presentation. In addition, projections, assumptions and estimates of our future performance and the future performance of the markets in which we operate are necessarily subject to a high degree of uncertainty and risk.



Krystal overview

A fully integrated, clinical stage gene therapy company powered by proprietary HSV-1 vector technology

Differentiated viral vector platform enables in vivo, repeat dose gene therapies

- Proprietary, engineered replication incompetent HSV-1 based platform
- Clinical data shows maintenance of safety and transgene expression after repeat dosing
- Positive external clinical and regulatory precedent with in vivo HSV-1 based therapy

Initial focus on rare, dermatologic indications led to rapid clinical proof of concept and pipeline

- Lead program, B-VEC (formerly KB103) went from IND to Phase 3 in less than 3 years; pivotal data anticipated in 4Q21
- Two lead dermatologic pipeline programs, KB104 and KB105, leverage the same vector

Broadening focus to address larger indications and new tissue types

- Ongoing Phase 1 trial in aesthetic skin indications with KB301, under our wholly owned subsidiary Jeune Aesthetics, Inc.
- Positive pre-clinical data from KB407 for cystic fibrosis demonstrates potential to target lung tissue; pre-IND studies underway
- Continue to drive innovation by investing in next-gen platform capabilities

In-house GMP manufacturing to support clinical and commercial needs

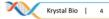
- Stable producer cell lines developed for each program have cost, scale, and regulatory benefits
- Current ~7,500 sqft GMP facility near company headquarters in Pittsburgh is producing pivotal material at commercial scale, and BLA readiness is underway
- Investing in additional capacity via construction of an ~150,000 sqft facility which is expected to be operational in 2022



Upcoming Milestones

Timing	Program	Event
1Q21	B-VEC for DEB	Complete enrollment in pivotal GEM-3 study in DEB
1Q21	KB301 for aesthetic indications	Announce Initial safety data from cohort 1 of Phase 1 study in facial wrinkles and acne scars
1Q21	KB301 for aesthetic indications	Provide update on strategy for KB301 and aesthetic pipeline (under Jeune Aesthetics, Inc.)
2Q21	KB407 for CF	Announce data from IND enabling toxicology study in nonhuman primates
2 Q21	Respiratory pipeline	Announce development candidate for new genetic lung disease
2 Q21	B-VEC	Present detailed Phase 1/2 safety summary at SID (May 3-8)
2Q21	KB301	Present detailed Phase 1 (cohort 1) safety summary at SID (May 3-8)
2021	KB5XX	Present preclinical proof-of-concept from vectorized antibody platform at ASGCT (May 11-14)
2Q21	KB105 for TGM1-ARCI	Announce initial Phase 2 data and update on next Phase 2 cohorts
3Q21	KB407 for CF	Initiate Phase 1/2 study
2H21	KB104 for Netherton	File IND
2H21	KB301 for aesthetic indications	Initial efficacy data from Phase 1 study
4Q21	B-VEC for DEB	Announce top line data from the pivotal GEM-3 study

All pipeline compounds are investigational, being evaluated in clinical or pre-clinical studies.

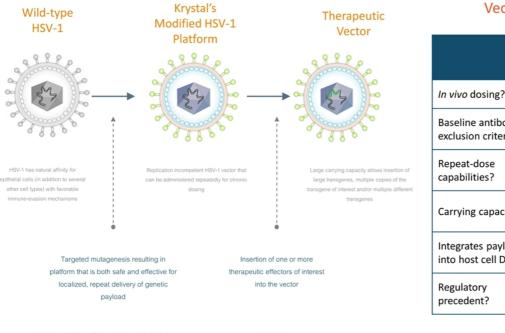








HSV-1 is positively differentiated vs. other gene therapy technologies



 Lundstrom, K. Viral Vectors in Gene Therapy. Diseases 2018, 6, 42.
 Generation Bio (GBIO) Prospectus. (2020, June 11). Retrieved September 4, 2020, https://www.sec.gov/Archives/edgar/data/1733294/000119312520167812/d924849d424b4.htm

© Copyright 2021 Krystal Biotech, Inc. All rights reserved.

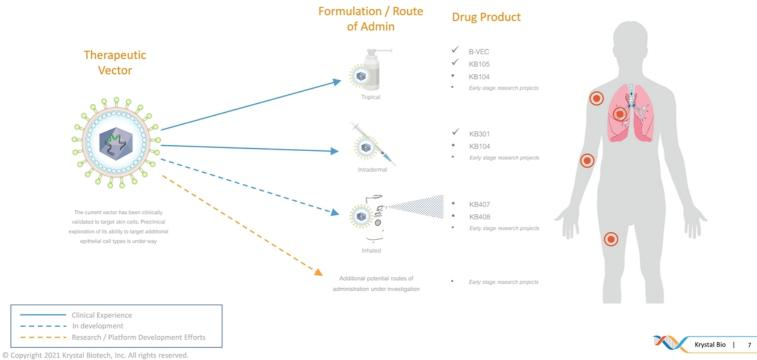
LV = lentivirus AAV = adeno-associated virus LNP = lipid nanoparticle

Vector Platform Comparison

	LV	AAV	HSV-1	LNP
In vivo dosing?	No	Yes	Yes	Yes
Baseline antibody exclusion criteria?	No (if <i>ex vivo</i>)	Yes	No	No
Repeat-dose capabilities?	Yes (if ex vivo)	No	Yes	Yes
Carrying capacity?	8 kb1	<4 kb1	>30 kb	~12 kb²
Integrates payload into host cell DNA?	Yes	No	No	No
Regulatory precedent?	Yes	Yes	Yes	Yes



Clinically validated platform targeting skin; broad tropism of HSV-1 could unlock additional target tissues



Therapeutic pipeline


	Product	Protein	Indication	Discovery	Preclinical	Phase 1/2	Phase 3	Key Upcoming Milestone	Ownership
	B-VEC [†] ¤•∆‡§	Type VII collagen (COL7)	Dystrophic EB					Top line Phase 3 data in 4Q21	Wholly owned
KB105 [†] *• [‡] KB104 [¤] KB1XX	KB105 ^{†g•‡}	Transglutaminase 1 (TGM1)	TGM1-deficient ARCI					Initiate next Phase 2 cohort in 2022	Wholly owned
	KB104 [¤]	Serine Peptidase Inhibitor Kazal Type 5 (SPINK5)	Netherton Syndrome					File IND in 2H21	Wholly owned
	KB1XX	Undisclosed programs							Wholly owned
	КВ5ХХ	Vectorized antibodies	Chronic conditions						Wholly owned
*	KB407 ^{†µ‡}	Cystic fibrosis transmembrane conductance regulator (CFTR)	Cystic fibrosis					Initiate Phase 1 study in 3Q21	Wholly owned
Respiratory	KB408	Alpha-1 antitrypsin (AAT)	Alpha-1 antitrypsin deficiency						Wholly owned
1	КВ4ХХ	Undisclosed programs							Wholly owned

All pipeline compounds are investigational, being evaluated in clinical or pre-clinical studies.

 +: FDA Orphan Drug Designation;
 Δ: FDA RMAT designation;

 #: FDA Rare Pediatric Disease Designation;
 ‡: EMA Orphan Drug Designation;

 •: Fast-track Designation;
 §: EMA PRIME Designation.

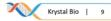


Aesthetics pipeline

Program	Indication	Gene	Discovery	IND Enabling	Clinical Development	Next Milestone
KB301	Skin quality	type III collagen (COL3)				Phase I efficacy data in 2H21
KB302	ТВА	type I collagen (COLI)	\longrightarrow			
KB303	ТВА	elastin (ELN)		→		Initiate Phase I study in 2022
KB304	TBA	COL3 + ELN	\longrightarrow			
	All	inalina compoundo ara i		wheel is allated as an	- altained attudies	

All pipeline compounds are investigational, being evaluated in clinical or pre-clinical studies.

© Copyright 2021 Krystal Biotech, Inc. All rights reserved.



JEUNE

Platform supported by in-house manufacturing capacity and expertise

Established process conducted at Krystal's end-to-end GMP facility (Ancoris)

- Maintains control of IP/trade secrets relating to manufacturing process
- Adheres to internal process and production schedules, avoiding use of high demand gene therapy CMOs

Upstream process using stable producer cell lines has cost and regulatory benefits

- Stable complementary cell lines developed in-house are used in established methods for production of consistent batches
- Eliminates the need for multiple cGMP qualifications of plasmids and variability in transfection efficiency from batch to batch
- Scalable from clinical phase to commercial

We have successfully developed a robust and reproducible downstream

process

- Work conducted in an aseptic closed system process
- The same process is leveraged across pipeline with minimal redevelopment effort between product candidates
- Compliant with global regulatory requirements









Initial focus on rare skin diseases led to rapid clinical POC and pipeline

Dystrophic epidermolysis bullosa (DEB)

"Butterfly Children" is often used to describe young DEB patients because their skin is as fragile as a butterfly's wings

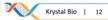
Dystrophic Epidermolysis Bullosa

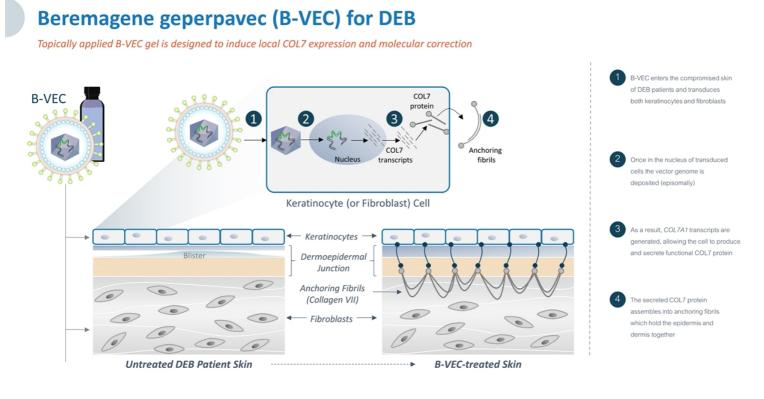


Epidemiology

Current Standard of Care

- DEBRA International, http://www.debra-international.org/epidermolysis-bullosa/causes-and-subtypes.html; http://www.debra-international.org/what-is-eb/causes-and-subtypes/deb.html
 Pfendner EG, Ludxy AW. Dystrophic Epidermolysis Bullosa. 2006 Aug 21 [Updated 2015 Feb 26]. In: Adam MP, Ardinger HH, Pagon RA, et al., editors. GeneReviews* [Internet].
 Rashidphamet E, Mellerio JE, Management of chronic wounds in patients with dystrophic epidermolysis bullosa: challenges and solutions, Chronic Wound Care Management and Research Volume 2017;4,45-54
 GENEGRAFT Report Summary. [2015, February 16]. Retrieved December 13, 2016, from http://cordis.europa.eu/result/cn/156078_en.html






© Copyright 2021 Krystal Biotech, Inc. All rights reserved.

B-VEC is an investigational therapy being studied in clinical trials


Krystal Bio | 13

Topical B-VEC was evaluated in a Phase1/2 study



© Copyright 2021 Krystal Biotech, Inc. All rights reserved.

B-VEC is an investigational therapy being studied in clinical trials



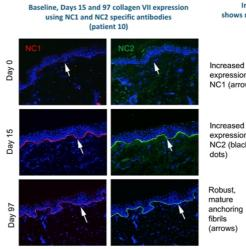
Repeat doses of topical B-VEC were well tolerated; COL7 expression and molecular correction established

Increasing doses and dosing frequency were well tolerated

- In the Ph1/2 trial, the number of repeat doses per wound ranged from 4 to 41; the PFU per wound ranged from 1e8 to 8e8
- No treatment-related serious AEs were reported; AEs deemed possibly related were mild (n=20) or . moderate (n=1)
- No immune response or blistering observed around the sites of administration following first and repeat doses
- Blood and urine samples collected throughout the study revealed:
 - O No systemic viral shedding
 - O No adverse events associated with routine labs (chemistry and hematology)
- Some patients had baseline COL7 and/or HSV-1 antibodies which did not impair efficacy or impact tolerance of therapy

Molecular correction established and correlated with wound healing

Expression and correct localization of full-length COL7 was observed following B-VEC therapy, evidenced by presence of both NC1 and NC2 domains and visible anchoring fibrils on IEM.

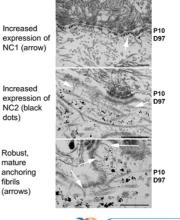


Arrows indicate basement membrane zone

© Copyright 2021 Krystal Biotech, Inc. All rights reserved.

B-VEC is an investigational therapy being studied in clinical trials

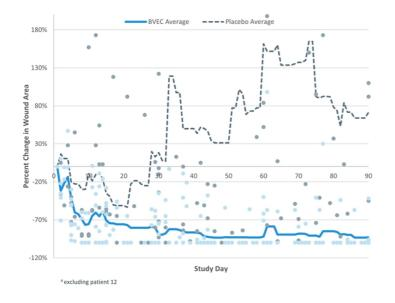
Immunoelectron microscopy shows mature anchoring fibrils at day 97 (patient 10)



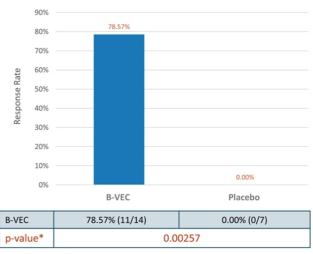
Krystal Bio | 15

B-VEC showed statistically significant benefit in wound healing relative to placebo

Percent change in wound area from (individual measurements and average) from Day 0 to 90^x



78.6% of B-VEC treated wounds vs. 0% of placebo treated wounds were completely closed at weeks 8 and 10 or weeks 10 and 12 [#]



*based on McNemar test "analysis based on all wo

nents at weeks 8 and 10 or weeks 10 and 12

© Copyright 2021 Krystal Biotech, Inc. All rights reserved.

B-VEC is an investigational therapy being studied in clinical trials



The pivotal GEM-3 study is ongoing; top line data expected in 4Q21

Design	 GEM-3 (NCT04491604) is a randomized, double-blind, intra-patient comparison of wounds randomized to receive either topical B-VEC or placebo Each patient on-study for approximately 7 months: the 6-month dosing period followed by a 30-day safety follow up
Enrollment	 31 DEB subjects (adult and pediatric) were enrolled in US Ages ranged from one (1) to forty-four (44) years old, 61% of patients were 18 years old or younger Each subject provided at least 1 pair (up to 3) of primary target wounds, one wound of the pair was randomized to B-VEC and the other to placebo In addition to the primary target wound pair(s), additional wounds (secondary wounds) may be selected to be treated with B-VEC in an open-label manner
Efficacy Endpoints	Primary • Complete wound healing determined by the Investigator in B-VEC treated wounds versus placebo. A positive response is defined as: • Complete wound healing at Week 22 and Week 24; or • Complete wound healing at Week 24 and Week 24; • Complete wound healing at Week 24 and Week 26 Secondary • Complete wound healing, determined by the Investigator, as compared to baseline in B-VEC treated wounds versus placebo at weeks 8 and 10, or 10 and 12 • Mean change in pain severity (using either a VAS or FLACC-R Scale) per primary wound site associated with wound dressing changes • The proportion of primary wound sites with ≥75% wound healing as compared to baseline at Week 24 using Canfield photography quantitation

© Copyright 2021 Krystal Biotech, Inc. All rights reserved.

B-VEC is an investigational therapy being studied in clinical trials



Phase 3 trial is well powered and inclusive of a broad patient population

The trial is designed to maximize chances of success while maintaining potential for a broad label, inclusive of **chronic and recurring wounds of any size** in RDEB or DDEB patients



Age

≥ 6 years

≥ 6 months to < 3 years

≥ 3 years to < 6 years 2.4x10^9 PFU/week

3.2x10^9 PFU/week


- Maximum weekly dose allows for flexibility to treat multiple and / or larger wounds
- Inclusive of RDEB and DDEB patients

Primary Endpoint:

- A positive response is defined as complete wound healing at weeks 22 and 24 or weeks 24 and 26
- The study has greater than 90% power to detect a 50% difference in response rate between B-VEC and placebo with two-sided Type 1 error rate of 5% using the McNemar test

© Copyright 2021 Krystal Biotech, Inc. All rights reserved.

B-VEC is an investigational therapy being studied in clinical trials



Max Weekly Dose

1.6x10^9 PFU/week

Autosomal Recessive Congenital Icthyosis associated with TGM1 mutations

Transglutaminase-1 deficiency is associated with increased mortality in the neonatal period and has a dramatic impact on quality of life

Autosomal Recessive Congenital Ichthyosis (ARCI) Associated with TGM1

- The most common form of ARCI is caused by an inactivating mutation in the TGM1 gene encoding the enzym transglutaminase-1, a protein that is essential for the proper formation of the skin barrier
- The condition is characterized by thick, dry, scaly skin, increased trans-epidermal water loss (TEWL), risk for dehydration, sepsis, skin malignancies, etc



Epidemiology¹⁻⁸

- Prevalence: There are approximately 20,000 people affected by TGMI related icthyosis worldwide (~1,800 US 3,000 EU; 18,000 ROW)
- Incidence: It is estimated that around 350-400 babies are born with the condition each year, worldwide


Current Standard of Care

- There are no approved treatments for ARCI associated with TGM
- Topical and systemic retinoids and time-consuming supportive treatments (up to 4 hours a day of skin care) are most often used

Rodriguez-Pazos et al. Actos Dermosifiliogr. 2013 May;104(4):270–284;
 Dreyfus et al. Orphonet J Rore Dis. 2014 Jan 6;9:1;
 Hernander-Martin et al. J. Am Acad Dermotol. 2012 Aug;67(2):240–244;
 Pigg et al. Eur J Hum Genet. 1998 Nov-Dec;6(6):589–596.

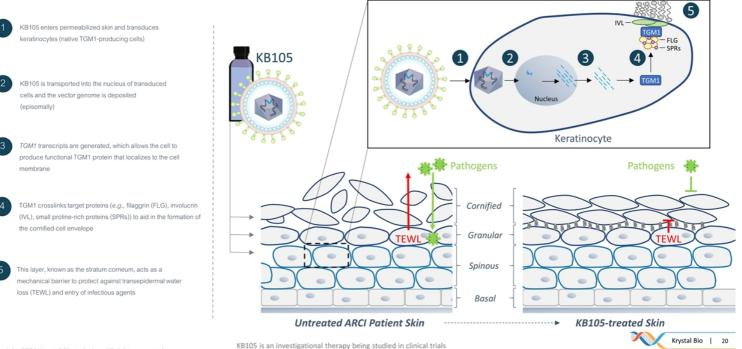
© Copyright 2021 Krystal Biotech, Inc. All rights reserved.

Pigg et al. Acta Derm Venereol. 2016 Nov 2;96(7):932–937;
 Orphanet;
 Foundation for Ichthyosis & Related Skin Types (FIRST);
 National Organization for Rare Disorders (NORD).



KB105 for TGM1 associated ARCI

Topically applied KB105 delivers multiple copies of the human transglutaminase 1 ("TGM1") gene



© Copyright 2021 Krystal Biotech, Inc. All rights reserved.

KB105 is an investigational therapy being studied in clinical trials


KB105 is being evaluated in a Phase 1/2 study

Design	 The Ph1/2 trial (NCT04047732) is an open label, intra-patient comparison of KB105 and placebo Each patient on-study for four to six months Study PI: Dr. Amy Paller (Northwestern University)
Enrollment	 4 TGM1-ARCI subjects were enrolled across 2 sites; three Ph1 patients were enrolled at Paddington Testing Company (Philadelphia); one Ph2 subject was enrolled at Northwestern (Chicago)
Dosing	 In the Ph1 portion (n=3) one or two ~20cm² target areas were administered placebo, and 3 target areas were administered 2x10⁹ PFU with varying frequency over ~60 days In Ph1, topical and microneedle administration was evaluated; in Ph2 topical administration will be utilized In the Phase 2 portion (n=1) four ~100cm² treatment areas were administered KB105, either 4x10⁹ PFU or 1x10¹⁰ at either a high or low dosing frequency
Key Endpoints	Safety measures • AEs, including clinically significant changes in laboratory results, vitals, and physical exam findings • Viral shedding analyzed through the collection of blood, urine, and skin swabs; antibodies to HSV and TGM1 analyzed through collection of serum Efficacy measures • Level of transglutaminase 1 in KB105-administered skin as measured by immunofluorescence microscopy (Ph1)

Improvement of disease severity in the treatment area assessment through Investigator's Global Assessment (IGA)

© Copyright 2021 Krystal Biotech, Inc. All rights reserved.

KB105 is an investigational therapy being studied in clinical trials



Phase 1 data shows repeat dosing of KB105 to be well tolerated; molecular and phenotypic improvement evident

KB105 Was Well Tolerated and Generated Functional TGM1 protein

- Three adult patients were enrolled and circular skin areas of 20cm² each were chosen to receive placebo (n=1 or 2 per patient) or 2.0x10^o 9 PFU of topical KB105 (n=3 per patient) at various dosing frequencies
- Repeat dosing with KB105 was well tolerated with no drug related AEs and no immune response to HSV or TGM1
- No vector shedding detected in swabs, blood or urine in all three patients

Subject 1: Treatment Restored TGM1 Expression to Normal Levels

UNTREATED

- Biopsies assessed in the Phase 1 portion of the study show:
 - O KB105 treatment restored functional TGM1 protein expression and activity in all treated sites
 - KB105-expressed TGM1 was correctly localized in the epidermis, colocalizing with Loricrin, and was functionally active
 - qPCR, IF, and in situ analyses demonstrated similar delivery efficacy of TGM1 DNA from single and repeat administration

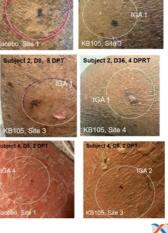
KB105-SITE 3 Day 3 (1 dose)

KB105-SITE 2 Day 3 (2 doses)

Phenotypic Improvement Evident After Topical and Microneedle Application

- Phenotypic evaluation limited by small areas, but KB105 treated areas showed reduced reversion to ichthyotic scaling phenotype
- TGM-1 turnover was observed to be variable and rapid, and pharmacokinetic data suggested that the optimal dosing frequency may be more frequent

DPT: Days Post Treatment DPRT: Days Post Re-Treatment



ct 2, D5, 2 D

© Copyright 2021 Krystal Biotech, Inc. All rights reserved.

HEALTHY SKIN

KB105 is an investigational therapy being studied in clinical trials

KB105-SITE 4 Day 3 (1 dose)

Krystal Bio | 22

Initial Phase 2 data at higher dose and larger treatment area shows similar phenotypic improvement with rapid TGM-1 turnover

- Based on Phase 1 results, the dose, dosing frequency, and size of the treatment areas were adjusted for Phase 2 One additional adult patient was enrolled and four 100cm² treatment areas (TA) were assigned to receive one of
- two doses and one of two dosing frequencies as follows:

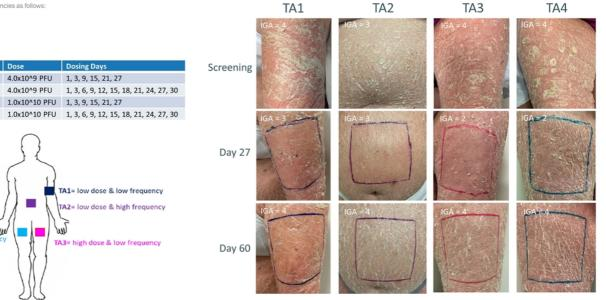
Dosing Days

111

Dose

lu

Maximum 2-point Improvement in IGA Scale as Compared to Screening Evident at Day 27 at High Dose



© Copyright 2021 Krystal Biotech, Inc. All rights reserved.

TA4= high dose & high frequ

Target Area

TA1

TA2

TA3

TA4

Treatment

KB105

KB105

KB105

KB105

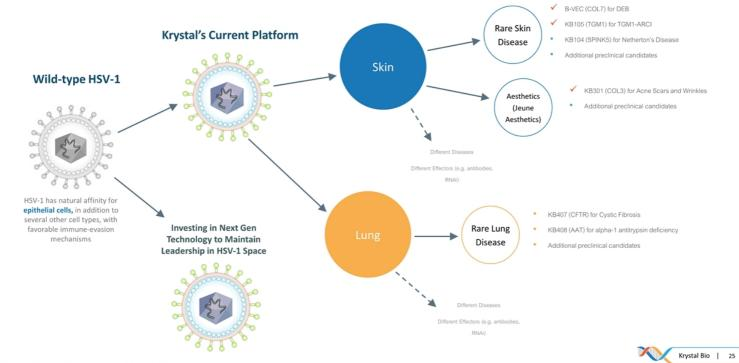
KB105 is an investigational therapy being studied in clinical trials

Krystal Bio | 23



Leveraging platform to target new tissues and larger indications

HSV-1 has potential beyond rare skin diseases



KB407 for cystic fibrosis

Gene therapy approaches have been tried and failed in their attempts to replace CFTR protein

- Viral (adenovirus and AAV) and non-viral (DNA plasmids and stabilized mRNA) approaches have been tested in more than 25 clinical trials enrolling >470 patients
- Past approaches suffer from some combination of physical limitations for large cargo, low efficiency of gene transfer, toxicity, immune intolerance, product instability, and burdensome delivery

Our vector can be formulated and delivered via nebulizer with no significant change in activity

In vitro data shows KB407 can be nebulized, successfully transduce target lung cells and induce expression of fully functional and properly localized CFTR



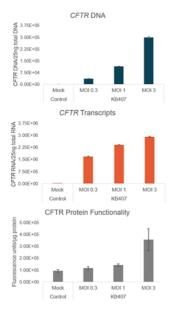
We are developing KB407 as an inhalable, repeat dose gene therapy that delivers the full human CFTR gene

- Replication incompetent HSV-1
- ✓ Delivers two copies of full length, human CFTR protein (mutation agnostic approach)
- Duration of nebulization expected to be under 30 minutes, using a commercially available nebulizer
- Episomal delivery of CFTR gene does not disrupt cell DNA
- Ability to re-dose and/or adjust dose over time as lung cells turnover

KB407 is an investigational therapy being studied in preclinical trials

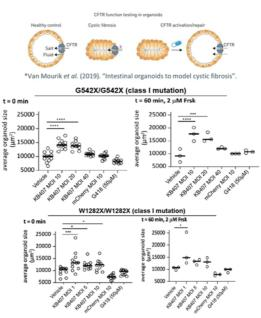
Preclinical data supports KB407 in CF and broader development in lung disease

Robust, dose-dependent CFTR expression and functional correction in 2D airway epithelial cell culture



© Copyright 2021 Krystal Biotech, Inc. All rights reserved.

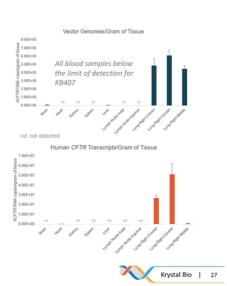
KB407-mediated functional correction of CF phenotype in clinically relevant 3D organotypic system (HUB)



KB407 is an investigational therapy being studied in preclinical trials

Two repeat doses of KB407 in a nonhuman primate were well tolerated and distributed broadly throughout the lung

- No abnormal cage-side/clinical observations throughout study
- No gross findings noted at time of necropsy



KB301 for aesthetic indications

KB301 and other discovery programs in Aesthetics, are housed in our wholly owned subsidiary, Jeune Aesthetics, Inc.



KB301 aims increase neocollagenesis, thereby correcting the underlying molecular defect of the aged phenotype

- Dermal collagen, composed primarily of types 1 and 3 collagen fibrils, represents >90% (dry weight) of human skin
- Declining levels of collagen are caused by reduced collagen biosynthesis and increased collagen fibril fragmentation
 resulting from both intrinsic (e.g., passage of time, genetics) and extrinsic (e.g., chronic light exposure, pollution) pressures
- KB301 is designed to deliver the gene for full-length type III collagen (COL3)
- · It is injected directly into the area of interest, with the goal of targeted collagen production by the body's own cells

KB301 is currently being evaluated in a Phase 1 trial (NCT04540900)

- The open label, dose ranging study will evaluate repeat dosing of KB301 injections
- Safety Endpoints

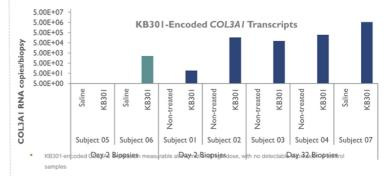
•

O Safety and tolerability of KB301 based on the assessment of adverse events, physical examinations, vital signs, and clinical laboratory test results

- Efficacy Endpoints
 - O Cohort 1 COL3A1 transgene expression 2-days post-dose, as measured by qRT-PCR of skin biopsies.

Initial data from Cohort 1 of the Phase 1 study shows safety and tolerability of repeat KB301 injections

- Repeated intradermal injections of KB301 were well tolerated. Recorded adverse events were transient and limited to
 expected mild or moderate injection site or biopsy site reactions (e.g. erythema, site pain, purpura, ecchymosis)
- For all subjects who have completed follow up through day 90 (subjects 1-6; subject 7 follow up ongoing) no clinically
 significant changes in anti-drug antibodies were observed



 KB301-induced COL3A1 expression was evident by day 2 following the first dose; expression levels were similar following the first and second dose

© Copyright 2021 Krystal Biotech, Inc. All rights reserved.

KB301 is an investigational therapy being studied in preclinical trials





Financials and Milestones

Krystal summary

A fully integrated, clinical stage gene therapy company powered by proprietary HSV-1 vector technology

Current Status and Milestones

Rare Skin

- B-VEC: Pivotal GEM-3 trial ongoing with topline data expected 4Q21. Commercial planning in US and EU underway
- KB105: Phase 2 study ongoing; Initiation of dosing in next Phase 2 cohort in 2022
- KB104: IND anticipated in 2H21

Jeune Aesthetics, Inc

KB301: Phase 1 trial in aesthetic skin indications ongoing; initial Phase 1 efficacy data anticipated in 2H21

Rare Lung

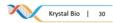
KB407: pre-IND work ongoing; clinical trial initiation anticipated in 3Q21


Platform

- Manufacturing: Ancoris facility (7,500 sqft) currently supplying all clinical material and will supply initial phase of B-VEC launch: Astra facility (150,000 sqft) construction underway, completion anticipated in 2022
- Next Gen Tech: Evaluation of novel effectors, routes of administration, and tissue tropism underway

March 31, 2021 cash balance of \$403.4M

All four rare disease programs are PRV eligible







The Leader in Redosable Gene Therapy for Rare Disease

July 2021